SPEC SHEET

NQMS*fiber*

NETWORK QUALITY MONITORING SYSTEM



The ultimate plug-and-play remote fiber test system (RFTS)

KEY FEATURES

One-click automatic provisioning capabilities

Web-based element management system (EMS) and remote test unit (RTU)

24/7 detection, location and tracking of fiber degradations

Unique RFTS test method for reference data management

Comprehensive monitoring and reporting capabilities

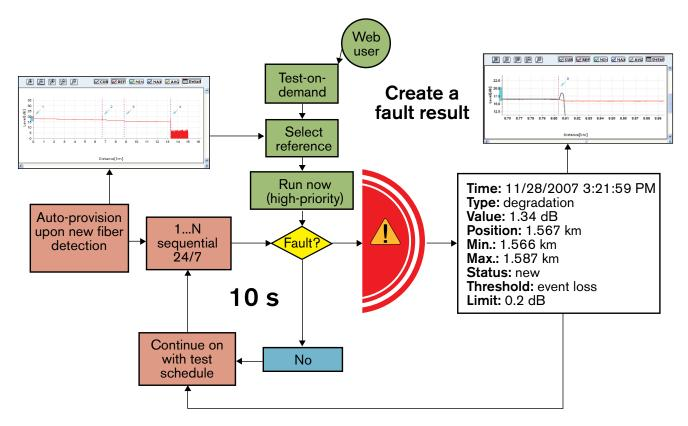
Fault-on-map feature with GIS-based network documentation (optional)



A STRAIGHTFORWARD APPROACH TO NETWORK OPERATION AND MAINTENANCE

Managing your cable and fiber network is a full-time concern. By running remote test units (RTUs) deployed at key locations across the network, EXFO's NQMS fiber Network Quality Monitoring System is the ideal monitoring solution.

Featuring sophisticated functions such as alarm management and reporting, trouble-ticket handling and complete network status schematic viewing, the NQMS fiber enables you to integrate all your network operation and maintenance activities into your existing network management systems. NQMS fiber also provide network documentation based on GIS for mapping of the as-built and fault-on-map feature.



Monitoring and testing on demand functional diagram

A Fully Scalable Solution For All Your Monitoring Needs

You are considering purchasing a monitoring system but your current needs do not require a fully-integrated server-based solution? EXFO's Fiber Guardian Stand-Alone Remote OTDR Unit is the perfect entry point to start monitoring at your own pace. Plus, it allows you to migrate seamlessly to a complete monitoring solution without changing test units whenever you are ready. To learn more about Fiber Guardian, visit our website and contact your local sales representative to discover how you can start monitoring easily and affordably.



THE NEW STANDARD IN FIBER MONITORING MEASUREMENT

Based on EXFO's Most Recent OTDRs

The NQMS fiber RTUs support EXFO's FTB-7000 series D and E modules, which provide high-resolution and accurate loss measurements in short and long fiber environments respectively. All RTUs have one-meter resolution scans for resolving closely-spaced events such as connectors or mechanical splices in an access site.

Learning Function

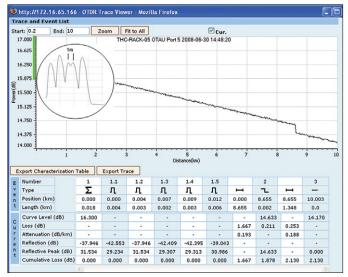
Get the most out of your system, thanks to EXFO's innovative RFTS function called Learning, which automatically establishes and optimizes fault-detection thresholds across full dynamic range. By setting a default set of target thresholds and learning schedule, long optimization hours will be history.

Peak-Level Monitoring Function

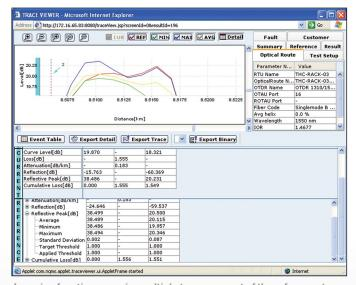
Insert a stable or reproducible reflecting element and use it as a demarcation point. The reference level of this point can then be monitored at a much faster rate than the fiber back-scatter level. This function also provides a wider monitoring range than a standard Rayleigh backscattering signal—perfect for ultra-long-haul networks where fiber ends may not be seen.

One Reference: That's All You Need

The combined benefits of best-in-class OTDRs, learning function and peak-level monitoring provide powerful, fast and meaningful monitoring and proactive maintenance functions. Choose faster scans and let the system do the work for you—there is no need for additional reference traces or for long and complicated configuration sessions.



High-resolution view of a fiber link



Learning functions acquire multiple traces as part of the reference trace



WHATEVER THE DEGRADATION, NQMSfiber TRACKS IT DOWN

A Do-It-All Solution

The NQMS fiber RTUs can automatically detect, locate and track degradations, no matter what or where they are. RTUs measure and report accurate information such as degradation type, value and location.

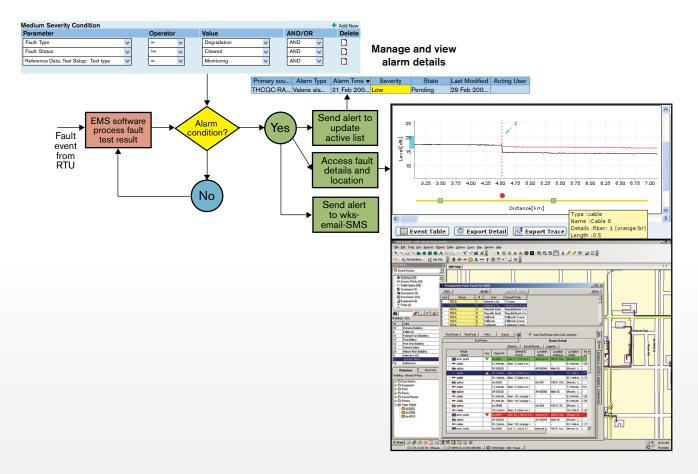
Be Proactive or Fast Reacting

In proactive mode, decide when and how often you wish to execute various tests. In case of degradation, no matter how small, the system will record the event and alert your staff as per set rules and conditions.

In reactive mode, you can keep using your usual routines and turn to the NQMS fiber system when a loss-of-signal alarm is detected in order to execute a test-on-demand to verify the affected link optical status. This function is available in a 100 % multitasking environment; your request will be queued, should another technician is already using the system.

Customize Alarms and Ease System Integration

The NQMS fiber alarms are defined by the system administrator. Any status change of a fiber, test or system parameter can be used to create an alarm condition. So whether you want to capture proactive maintenance events without creating an alarm or to listen to particular alarms from your corporate alarm management system, the NQMS fiber can do it.



Alarm management and fault location on a linear and network map view



RELIABLE, FAIL-SAFE AND SECURE SOLUTION

MEMs Optical Switches—Extended Lifetime

EXFO integrates network-grade micro-electromechanical (MEM) optical switches at the same price as traditional optomechanical switches, which usually last 10 to 100 million cycles in stable laboratory environments. Now available in the NQMS fiber, this new MEM optical switch extends the system's switching lifetime to 1 billion cycles, in actual field conditions.

Your Data Are Always Safe

With two hard disk drives in RAID configuration, the NQMS fiber system never misses a fault condition. Various fail-safe and redundancy functions are available to deal with loss of site power, with of a disk or power supply failure, or poor communication-link between the server and the RTUs.

Second Server for 100% Availability

In addition to its standard, primary server, EXFO offers a stand-by solution, based on the Oracle® DataGuard™ software. This affordable solution provides no data loss and allows fast restoration should the primary server unit fail, without requiring any important changes to your private network configuration.

Basic RTU Control Through SMS Messaging

If operating in stand-alone mode or should the main communication link between the server and the RTU go down, keep control of your unit with wireless and SMS messaging. This function will allow you to keep receiving alerts or sending test-on-demand requests. Security measures can be defined to filter unwanted requests.







SMS messaging and test-on-demand triggering



COMPREHENSIVE MONITORING

Auto-Discovery

Upon a new connection, the NQMS fiber and its subsystems are self-registered to an element management system (EMS), configuring all the data entry in seconds. Once a new fiber connection is detected, the RTU system automatically creates an optical route with a clear and easy-to-use auto-naming convention. Then, the 24/7 surveillance can start without any additional user intervention. This one-click procedure can easily be performed by beginners.

Regional Management

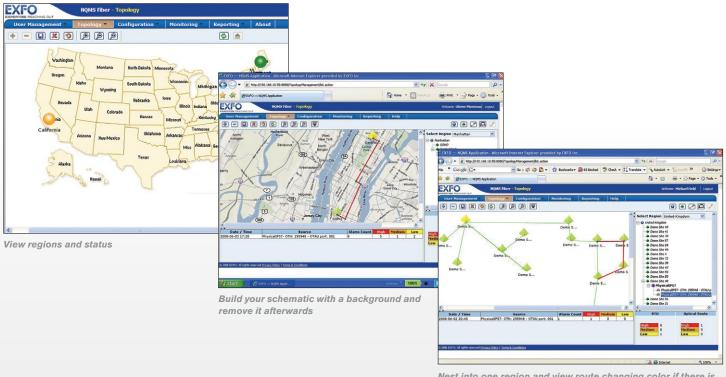
Regional segmentation of the RTUs, test ports and related alarms enables technicians to see and act only on alarms that are issued from the area they are assigned to, while managers can view multiple regions at once. This feature can also be used to generate a comprehensive schematic view of the network and its status.

Customer Management

The NQMS fiber allows you to assign customers to one or multiple routes and obtain comprehensive reporting of events that occurred in the past weeks or months. By generating a list of fault history by customer, the system pinpoints when and what happened for true SLA management. You can also set a higher priority alert or program alarm escalation in case an event affects a specific customer.

Topology View Status Monitoring

The system lets you place main sites onto any background and connect them to create a regional network topology, from very simple to more complex topologies, similar to the ones on all your systems. Should an alarm occur on an optical route, it turns from green to yellow, orange or red according to the severity of the situation. Link to fault details are immediate and the RTUs and fiber routes alarm summary for this particular region are aggregated into easy-to-read tables, enabling fast correlation with other events in the network.



Nest into one region and view route changing color if there is an alarm



WEB-ACCESSIBLE SOLUTION

Allowing for secure and mobile access, the NQMS fiber EMS software is the only fully web-based RFTS solution on the market. The real-time alarm management and status monitoring functions are supported using applets, which are fully integrated in web-browser tools such as Internet Explorer™ and Firefox™. Standard licensing provides simultaneous access to 20 users, whether they are connecting through the LAN or virtually from anywhere outside the corporate network.

Main Functions — EMS WEB GUI (version 5.0)

Configure and view network status in a topology format

Configure, program and run alarm reports

Request a test-on-demand and view results

Configure monitoring and proactive maintenance tests (including detection thresholds)

Configure, manage, view and act upon alarms

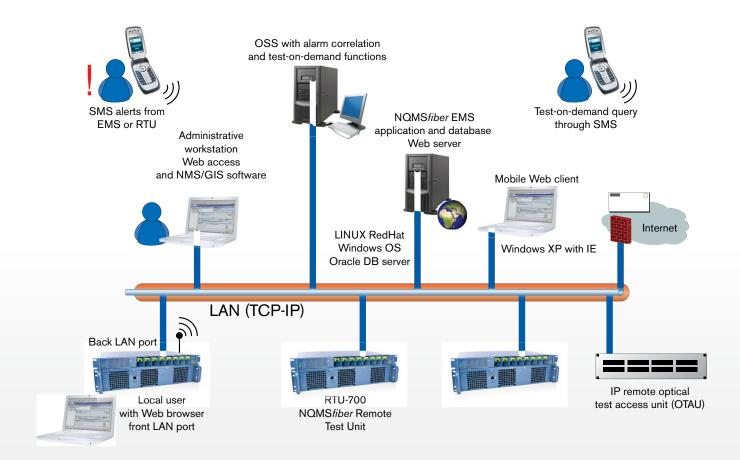
Create and manage work orders (trouble-ticket)

Manage database

Change user profiles and access rights

View and print fault trace with details

Display linear view of the OSP physical link with fault distance from nearest site (available with OSPInSight integration only)



Web server EMS and RTU system layout



GENERAL SPECIFICATIONS

EMS—SERVER PLATFORM				
Server platform	Rackmount Redhat Linux and Windows OS Intel® Xeon processors (1 or 2)			
NQMS application server software	Web server 5 or 20 simultaneous connection licensing Firefox® and Internet Explorer® access			
Database server	Embedded Oracle® 11g [™] Standard ed.			
Options	Additional user connections Oracle Enterprise ed. OSPInSight Oracle database Cold and hot stand-by server SNMP v2.0 alerting interface (MIB) Server peripherals PSTN routers for RTU comm. link back-up GSM modem for SMS alerting			

ADMINISTRATIVE WORKSTATION (GIS/NMS)				
Network management system (option)	OSPM-EDIT software license OSPM-VIEW software license Desktop computer (optional)			
Options	Data conversion and integration services Land-based maps Other third-party RDBMS NMS/GIS solution (upon request)			

NQMS fiber SERVICES				
SLA Type	Silver	Gold	Platinum	
Software warranty and updates (incl. third-party software)	✓	✓	✓	
8/5 help-desk and remote support	48 h/annum	72 h/annum	unlimited	
New EMS/RTU releases	*	✓	✓	
Repair and return of hardware (FlexCare)	*	✓	✓	
24/7 help-desk and on-site support	*	*	✓	
Spare(s) and maintenance kit(s)	*	*	✓	
Preventive on-site/factory maintenance	*	*	✓	
✓: included★: may be added as an option				

REMOTE TEST UNIT			
OTDR module	Metro	Core	Ultra
FTB-7000 series model	FTB-7300E	FTB-7500E	FTB-7600E
Fiber type	Singlemode		
Wavelength models (nm)	1550 1310/1550 1550/1625 1625	1310/1550 1550/1625	1310/1550 1550/1625
Dynamic range (dB) ^a 1310 nm 1550 nm 1625 nm	39 37 37	45 45 ^b 45	50° 50° 48°

Notes

- a. Typical, with a 3-minute averaging, $\mbox{SNR}=1,$ using a 20 μs pulse.
- b. For FTB-7500E 1310/1550 nm model, dynamic range at 1550 nm is 43 dB.
- c. With NZDS fiber (G.655).



REMOTE TEST UNIT	
Standard OTDR modules (see below)	Metro Core Ultra
Optical ports	8 or 16
Number of external optical ports	Up to 96
OTDR-to-port-loss (dB) (typical at 1550 nm, 8-port model)	0.8
Internal OTAU lifetime (cycles)	10 million 1 billion (on request)
Alarm relay output	System status
Network interfaces (2) (standard CAT-5 cable)	10/100 Base-T Ethernet (one dedicated to local access)
Dial-up modem (for dial-in remote access)	v. 92, 56 k
GSM modem (for alerting purpose only – optional)	EDGE (E-GPRS) CLASS 10 QUAD-BAND GSM
Unit status front LEDs	4
Storage capacity (HDDs)	80 GB in RAID
Power supply AC DC	100-240 VAC, 50/60 Hz -40/-57 VDC
UPS (optional)	15 min autonomy
Power consumption steady state (watts) AC DC	90 70
Software user interface Local access, LAN and dial-up Rear port can be DHCP or fixed address	Web-based Internet Explorer™ Mozilla™

GENERAL SPECIFICATIONS

Size (H x W x D) 132 mm x 427 mm x 310 mm (7 3 /16 in x 6 13 /16 in x 2 3 /16 in)

Weight 13 kg (28.5 lb)

Operating temperature 0 °C to 50 °C (32 °F to 122 °F)

Certifications CE, CSA-UL, RoHS

STANDARD RTU ACCESSORIES

Notification agent software tool

User guide

Rackmount kit

LASER SAFETY



EXFO Headquarters > Tel.: +1 418 683-0211 | Toll-free: +1 800 663-3936 (USA and Canada) | Fax: +1 418 683-2170 | info@EXFO.com | www.EXFO.com

EXFO serves over 2000 customers in more than 100 countries. To find your local office contact details, please go to www.EXFO.com/contact.

EXFO is certified ISO 9001 and attests to the quality of these products. EXFO has made every effort to ensure that the information contained in this specification sheet is accurate. However, we accept no responsibility for any errors or omissions, and we reserve the right to modify design, characteristics and products at any time without obligation. Units of measurement in this document conform to SI standards and practices. In addition, all of EXFO's manufactured products are compliant with the European Union's WEEE directive. For more information, please visit www.EXFO.com/recycle. Contact EXFO for prices and availability or to obtain the phone number of your local EXFO distributor.

For the most recent version of this spec sheet, please go to the EXFO website at www.EXFO.com/specs.

In case of discrepancy, the Web version takes precedence over any printed literature.

Keep this document for future reference.



