MaxTester 940/945 Telco OLTS

FULLY AUTOMATED FASTEST™ BIDIRECTIONAL MEASUREMENTS FOR INSERTION LOSS, OPTICAL RETURN LOSS AND FIBER LENGTH



KEY FEATURES

Unmatched FasTesT™ performances: 100% automated bidirectional test at two wavelengths under 5 seconds

100% automated fiber inspection: one-step process with pass/fail analysis at both fiber ends

Onboard assistant and diagnosis to eliminate reference errors

Bright, 7-inch high-resolution touchscreen display—the biggest in the market

Optical return loss (ORL) meter

Market-leading onboard PDF reporting solution and essential PC-based post-processing included for all users

Best-in-class singlemode distance range of 200 km

EXFO Connect-ready for cloud-based test assets management

WiFi and Bluetooth connectivity (optional)

APPLICATIONS

FTTx construction

Telecommunications and outside plant network testing

Data centers

Enterprise structured cabling

RELATED PRODUCTS



Fiber inspection scope FIP-400B (WiFi or USB)



Advanced data post-processing software FastReporter



Cleaning accessories



THE NEXT GENERATION OF AUTOMATED OLTS: MORE FEATURES, GREATER PERFORMANCE

Ever since its introduction in 1996, the patented FasTesT™ technology revolutionized the industry by fully automating the test sequence, saving countless hours of testing and troubleshooting in the field. Proven in thousands of diverse network deployments across the globe, FasTesT™ truly enables CAPEX/OPEX savings.

The MaxTester 940/945 boasts a 7-inch touchscreen, the largest and most user-friendly display in the industry to simplify tasks for the technician. The MaxTester 940/945 also allows for 100% automated fiber inspection at both ends of the fiber link. Paired with the FIP-400B automated fiber inspection scopes and powered by FasTesT^m, this OLTS brings the latest and the best in innovation and automation at your fingertips.

THE BENEFITS

Trustworthy test results

Fully automated fiber inspection

Fiber inspection is at the heart of ensuring that accurate references and measurements can be made. The MaxTester 940/945 integrates EXFO's fully automated line of fiber inspection scopes to assess and certify connector health within a few seconds. EXFO's FIP-430B (USB) and FIP-435B (wireless) rely on elaborate algorithms that do the hard work for you to automatically center, focus, capture and analyze the connector image. No user intervention needed: achieve repeatable and accurate inspection, 100% of the time.

Onboard step-by-step animated reference assistant

Accurate and repeatable test results start with proper test cord referencing. Accurate referencing greatly reduces common mistakes often encountered in the field. Thanks to the reference assistant's animated and interactive interface this step of the testing sequence is now as simple and easy as it can be.



Test shorter links than ever before

Thanks to highly accurate optics, this OLTS can test with extreme precision short links with very low loss.

EXFO's patent-pending one-cord simplex reference method

Greatly reduces test uncertainty for greater test accuracy which is a key factor when testing short fiber links such as drop fibers in FTTH networks.



Test efficiency

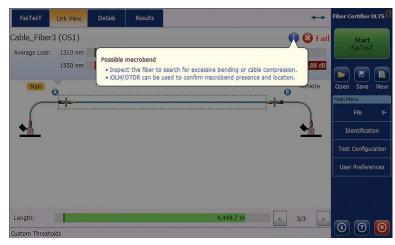
- FasTesT™: acquisition time less than three seconds
- · Online reporting-live from the field
- Maximum simplicity and fast learning curve with onboard user assistance:
 - Port LED indicators: guide the user through the referencing and testing processes. LED indicators show the user which optical port to connect to the fiber.
 A beep indicates that the connection is established to confirm continuity.
 - Onboard diagnosis: throughout the referencing and testing processes, the MaxTester delivers real-time information on test cord health as well as pass/fail results according to preset or custom criteria. When testing, the MaxTester delivers loss and length data, and can even identify the presence of a macrobend (refer to side picture).
 - Margin meters: indicate the result status as well as the margin according to preset thresholds.
- The MaxTester 940/945 includes a Test Again feature allowing the user to retest failed fibers in three steps:
 - 1. Go back in test results
 - 2. Quickly and correctly identify the failed fiber by looking at the pass/fail status
 - 3. Press Test Again

Optimized test sequence

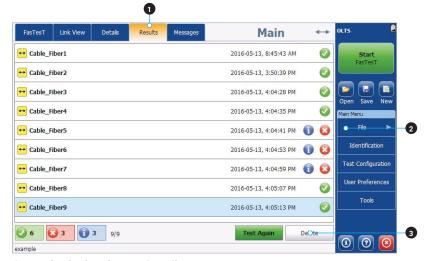
- Real-time continuity feature: the main and remote units emit visual and audible signals to let the technicians on both ends know that a connection has been established on the specific fiber under test. This also allows the technicians to start the test right away, saving time on each fiber tested.
- Text messaging capabilities: allows users to send text messages through the fiber under test faster than other test sets in the industry.

ORL meter

The ORL meter allows the user to perform a singleended ORL measurement of network components or a link section. This live meter shows measurement fluctuation in real time.



Onboard diagnosis helps the technician take proper action



See results clearly and test again easily

- Results tab lists all the fibers tested in a cable
- 2 Pass/Fail status indicated under Results
- 3 Test Again button to retest a "failed fiber" using the same settings





SMALL ENOUGH TO BE HANDHELD. LARGE ENOUGH FOR FULL-SCREEN VIEWING.


TABLET-INSPIRED DESIGN

With a 7-inch, high-resolution touchscreen—the most efficient display in the industry—the MaxTester 940/945 OLTS delivers an unprecedented user experience. It features integrated WiFi/Bluetooth connectivity and instant boot up. The MaxTester 940/945 OLTS also ensures a full day of field work with 12 hours of battery autonomy and its internal memory capacity for 150,000 test results.

PACKAGED FOR EFFICIENCY

- 1 Stylus
- 2 FasTesT™ singlemode port
- 3 High-power power meter (optional)
- 4 Visual fault locator (optional)
- 5 10/100 Mbit/s Ethernet port
- 6 Two USB 2.0 ports
- Standard power meter

- 8 AC adapter
- 9 LED indicators
- Home/switch application and screen capture (hold)
- 11 Power on/off/stand by
- 12 Battery LED status
- 13 Built-in WiFi/Bluetooth (optional)
- 14 Stand support









DISCOVER THE INDUSTRY'S FIRST FULLY AUTOMATED FIBER INSPECTION SCOPES

Housing a unique automatic focus adjustment system, EXFO's fiber inspection scope series automates each operation in the sequence of inspecting a connector endface. The result: **fiber inspection is now a quick, one-step process that can be performed by technicians of all skill levels.**

Automated models

The FIP-500: wireless, autonomous and fully automated scope featuring the fastest inspection in the industry for both multifiber and single-fiber connectors. All-day testing without the need to recharge batteries or offload results.

The FIP-435B: connected to EXFO platforms or your smart device, this fully automated wireless scope enables connector certification in one step. View and store results on your EXFO platform or smart device.

The FIP-430B: fully automated inspection scope featuring USB wired connectivity to PC and EXFO platforms.

Semi-automated and manual models

The FIP-420B: semi-automated scope featuring a manual focus adjustment. USB wired connectivity to PC and EXFO platforms.

The FIP-410B: basic inspection features for manual inspection. USB wired connectivity to PC and EXFO platforms.







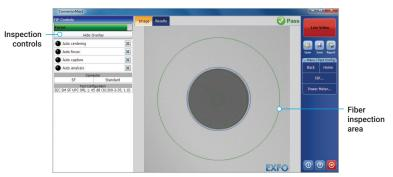
| FEATURES | | USB WIRED | | WIRELESS | AUTONOMOUS |
|--|----------|-----------|----------|----------|------------|
| | FIP-410B | FIP-420B | FIP-430B | FIP-435B | FIP-500 |
| Image capture | • | • | • | • | • |
| Five-megapixel CMOS capturing device | • | • | • | • | • |
| Automatic fiber image-centering function and focus adjustment | | • | • | • | • |
| Automatic fiber image-focus adjustment | | | • | • | • |
| Onboard pass/fail analysis | | • | • | • | • |
| Pass/fail LED indicator | | • | • | • | • |
| USB connectivity to an EXFO platform or PC | • | • | • | • | |
| Wireless connectivity to an EXFO platform or PC | | | | • | |
| Wireless connectivity to a smartphone | | | | • | • |
| Semi-automated multifiber / MPO inspection | • | • | • | • | |
| Fully automated multifiber / MPO inspection | | | | | • |
| Onboard touch screen and data storage | | | | | • |
| SmarTips with automated thresholds and quick-connect mechanism | | | | | • |

For more information, visit www.EXFO.com/fiberinspection.



POWERFUL CONNECTOR ENDFACE IMAGE VIEWING AND ANALYSIS SOFTWARE

- · Automatic pass/fail analysis of the connector endfaces
- Lightning-fast results in seconds with simple one-touch operation
- · Complete test reports for future referencing
- · Stores images and results for record-keeping



Clear pass/fail results



GET ALL ADVANCED CAPABILITIES FOR FREE

FastReporter is a consolidated data management and post-processing solution designed to improve results quality as well as auditing and reporting productivity.

Download the latest version of FastReporter, launch the application and create your EXFO Exchange account to get the full range of capabilities, at no cost. EXFO Exchange automates and optimizes workflows, troubleshooting, field testing and reporting within a secured collaborative software platform for each step of network deployment.

| FEATURES | FastReporter (version 3) | | |
|---|-------------------------------------|--|--|
| | Basic | Full (now free with EXFO Exchange account) | |
| Number of files | Up to 24 results | Unlimited | |
| Measurement type | OTDR, iOLM, FIP, OLTS, OPM, CD, PMD | | |
| Results viewer | • | • | |
| Reporting - Basic (PDF) | • | • | |
| Reporting - Advanced (Excel, PDF, custom) | | • | |
| Basic analysis - Bidir (OTDR and iOLM) | • | • | |
| Advanced editing | | • | |
| Automated validation and results correction | | • | |
| Job management and identification edition | One file | Batch processing | |
| Hundreds of additional features | | • | |

Comparison of BASIC and FULL versions of FastReporter (version 3).



| POWER METER SPECIFICATIONS a | |
|------------------------------|---|
| Detector type | GeX |
| Uncertainty ^b | ±(5 % + 10 nW) |
| Measurement range (dBm) | $25 \text{ to } -50^\circ$ |
| Wavelengths range (nm) | 850, 1300, 1310, 1490, 1550, 1577, 1625, 1650 |
| Tone detection (Hz) | 270/330/1000/2000 |

| SOURCE SPECIFICATIONS a | |
|-----------------------------|---|
| Output power (dBm)° | Multimode (850 nm/1300 nm): -25 SM1 (1310 nm/1550 nm): 2.5 SM3 (1310 nm/1550 nm/1625 nm): 1 / -1 / -5 SM4 (1310 nm/1490 nm/1550 nm): 1 / -5 / -1 |
| Output power stability (dB) | ±0.05 over 8 hours |
| Spectral width (FWHM) (nm) | 850 nm: 30 to 60 1300 nm: 100 to 150 |

| FASTEST™ SPECIFICATIONS a | |
|--|--|
| Testing speed ° | FasTesT™ Simplex: 3 seconds (two wavelengths, bidirectional, automated, IL + fiber length) FasTesT™ Simplex: 6 seconds (three wavelengths, bidirectional, automated, IL + ORL + fiber length) |
| Wavelengths (nm) ° | Multimode (LED) Singlemode (laser) 850 ± 20 1310 ± 20 1300 ± 20 1490 ± 10 1550 ± 20 1625 ± 10 |
| Launch condition ^d | Encircled Flux (EF) compliancy guaranteed at $50/125 \mu m$ multimode source port. Within TIA-526-14-B, ISO/IEC 14763-3 and IEC 61280-4-1 EF template limits at the end of an EXFO reference-grade $50/125 \mu m$ test cord. |
| Loss range (dB) e | Multimode: 20 Singlemode simplex: 45 Singlemode duplex: 50 |
| Length measurement range (km) ^f | Multimode: 20 Singlemode: 200 |
| Length measurement uncertainty ° | Duplex: $\pm (0.5 \text{ m} + 0.5 \% \text{ x length})$ Simplex: $\pm (1 \text{ m} + 0.5 \% \text{ x length})$ |
| ORL measurement range (dB) c, g | 50 |
| ORL measurement uncertainty (dB) c, g, h | ±1 |

| ORL METER a, g | |
|---------------------------------------|----------------------------|
| | All singlemode wavelengths |
| ORL range (APC/UPC link) (dB) c, i, j | 65/55 |
| ORL uncertainty (dB) c, i, k | ±0.5 |
| Resolution (dB) | 0.01 |

- a. All specifications valid at 23 $^{\circ}$ C \pm 1 $^{\circ}$ C and 1550 nm, on batteries and after 15 minutes of warm up, unless otherwise specified.
- b. Uncertainty is valid at calibration conditions.
- c. Typical.
- d. Measured at 850 nm with SC connector.
- e. Typical value, at 850 nm for multimode and 1550 nm for singlemode.
- f. At 1300 nm for multimode and 1550 nm for singlemode.
- g. ORL measurement available on MaxTester 945 singlemode wavelengths only.
- h. No discrete reflectance greater than $-65~\mathrm{dB}$. Up to $45~\mathrm{dB}$.
- i. After a manual reference and zero. Measurement made with 2-m reference patchcord with SC/APC connectors (all discrete reflectances ≤ −65 dB).
- j. After a manual reference and zero. Measurement made with 2-m reference patchcord which has one SC/UPC connector on the fiber under test side (all discrete reflectances < -55 dB).
- k. Up to 45 dB.




VISUAL FAULT LOCATOR (VFL) (optional)

Laser, 650 nm ± 10 nm

CW/Modulate 1 Hz

Typical P_{out} in 62.5/125 μ m: > -1.5 dBm (0.7 mW)

Laser safety: Class 2



ENVIRONMENTAL SPECIFICATIONS

-10 °C to 50 °C (14 °F to 122 °F) -30 °C to 70 °C (-22 °F to 158 °F) ° Temperature Operating

Storage

Relative humidity 0 % to 95 % non-condensing

| GENERAL SPECIFICATIONS | |
|----------------------------------|---|
| Display | 7-in (178-mm) outdoor-enhanced touchscreen, 800 x 480 TFT |
| Size (H x W x D) | 166 mm x 200 mm x 68 mm (6 ⁹ / ₁₆ in x 7 ⁷ / ₈ in x 2 ³ / ₄ in) |
| Weight (with battery) | 1.5 kg (3.3 lb) |
| Interfaces | Two USB 2.0 ports RJ45 LAN 10/100 Mbit/s Optional WiFi/Bluetooth |
| Storage | 6 GB internal memory (150 000 test results, typical) |
| Battery ^b | Rechargeable lithium-polymer battery 12 hours of operation |
| Power supply | AC/DC adapter, input 100-240 VAC, 50-60 Hz |
| Warranty | Three (3) years |
| Recommended recalibration period | Three (3) years |

a. $-20~^{\circ}\text{C}$ to 60 $^{\circ}\text{C}$ (–4 $^{\circ}\text{F}$ to 140 $^{\circ}\text{F})$ with the battery pack.



b. Typical.

ORDERING INFORMATION MAX-940-XX-XX-XX-XX-XX-XX Extra FIP-400B tips d Optical configuration Bulkhead tips FIPT-400-FC-APC = FC/APC tip for bulkhead adapter 11 = Singlemode 1310/1550 nm, IL Connector a = FIPT-400-FC-SC = FC and SC tip for bulkhead adapter ^e FIPT-400-LC = LC tip for bulkhead adapters EI-EUI-28 = UPC/DIN 47256 EI-EUI-89 = UPC/FC narrow key FIPT-400-LC-APC = LC/APC tip for bulkhead adapter EI-EUI-90 = UPC/ST FIPT-400-MU = MU tip for bulkhead adapters EI-EUI-91 = UPC/SC EI-EUI-95 = UPC/E-2000 FIPT-400-SC-APC = SC/APC tip for bulkhead adapter f FIPT-400-SC-UPC = SC/UPC tip for bulkhead adapter EI-EUI-98 = UPC/LC FIPT-400-ST = ST tip for bulkhead adapter EA-EUI-28 = APC/DIN 47256 EA-EUI-89 = APC/FC narrow key Patchcord tips FIPT-400-U12M = universal patchcord tip for 1.25 mm ferrules FIPT-400-U12MA = universal patchcord tip for 1.25 mm ferrules APC EA-EUI-91 = APC/SC EA-EUI-95 = APC/E-2000 EA-EUI-98 = APC/LC FIPT-400-U16M = universal patchcord tip for 1.6 mm ferrules FIPT-400-U20M2 = universal patchcord tip for 2.0 mm ferrules (D4, Lemo) VFL and power meter FIPT-400-U25M = universal patchcord tip for 2.5 mm ferrules 00 = Without VFL and power meter FIPT-400-U25MA = universal patchcord tip for 2.5 mm ferrules APC f VFL = With VFL Multifiber tips ^g PM2X = With power meter; GeX detector VPM2X = With VFL and power meter; GeX detector FIPT-400-MTP2 = MTP/MPO UPC tip for bulkhead adapter FIPT-400-MTPA2 = MTP/MPO APC tip for bulkhead adapter WiFi and Bluetooth FIPT-400-MTP-MTR = MTP/MPO multirow UPC tip for bulkhead adapter 00 = Without RF components FIPT-400-MTP-MTRA = MTP/MPO multirow APC tip for bulkhead adapter RF = With RF capability (WiFi and Bluetooth) Tip kits Inspection scope model b FIPT-400-LC-K = LC tip kit including: 00 = Without inspection scope FIPT-400-LC: LC tip for bulkhead adapters, FP410B = Digital video inspection probe FIPT-400-LC-APC: LC/APC tip for bulkhead adapter, Triple magnification FIPT-400-U12M: universal patchcord tip for 1.25 mm ferrules, FP420B = Analysis digital video inspection probe FIPT-400-U12MA: universal patchcord tip for 1.25 mm ferrules APC Automated pass/fail analysis Triple magnification FIPT-400-LC-K-APC = LC tip kit including: FIPT-400-LC-APC: LC/APC tip for bulkhead adapter, Autocentering FIPT-400-U12MA: universal patchcord tip for 1.25 mm ferrules APC FP430B = Automated analysis digital video inspection scope FIPT-400-LC-K-UPC = LC tip kit including: Automated focus FIPT-400-LC: LC tip for bulkhead adapters, Automated pass/fail analysis FIPT-400-U12M: universal patchcord tip for 1.25 mm ferrules FIPT-400-MTP-MTR-K = MTP/MPO multirow APC and UPC tip for bulkhead adapter ^g Triple magnification Autocentering FP435B = Wireless analysis digital video inspection scope c Base tips APC = Includes FIPT-400-U25MA and FIPT-400-SC-APC UPC = Includes FIPT-400-U25M and FIPT-400-FC-SC Automated focus Automated pass/fail analysis Triple magnification Autocentering Example: MAX-940-SM1-EI-EUI-89-VFL-RF-FP435B-UPC

- a. Power meter connector type is the same as the EUI connector type.
- b. Includes ConnectorMax2 software
- c. RF option mandatory and included with this model
- d. This list represents a selection of fiber inspection tips that covers the most common connectors and applications but does not reflect all the tips available. EXFO offers a wide range of inspection tips, bulkhead adapters and kits to cover many more connector types and different applications. Please contact your local EXFO sales representative or visit www.EXFO.com/FIPtips for more information.
- e. Included when UPC base tips are selected
- f. Included when APC base tips are selected.
- g. Includes a bulkhead adapter for patchcord inspection.



ORDERING INFORMATION MAX-945-XX-XX-XX-XX-XX-XX Extra FIP-400B tips d Optical configuration Bulkhead tips FIPT-400-FC-APC = FC/APC tip for bulkhead adapter SM1 = Singlemode 1310/1550 nm, IL and ORL SM3 = Singlemode 1310/1550/1625 nm, IL and ORL FIPT-400-FC-SC = FC and SC tip for bulkhead adapter ^e FIPT-400-LC = LC tip for bulkhead adapters SM4 = Singlemode 1310/1490/1550 nm, IL and ORL ICERT-Q1-QUAD = Quad FIPT-400-LC-APC = LC/APC tip for bulkhead adapter Port 1: 850/1300 nm IL and FIPT-400-MU = MU tip for bulkhead adapters length measurement Port 2: 1310/1550 nm IL. FIPT-400-SC-APC = SC/APC tip for bulkhead adapter f FIPT-400-SC-UPC = SC/UPC tip for bulkhead adapter length and ORL measurement FIPT-400-ST = ST tip for bulkhead adapter Connector a = EA-EUI-28 = APC/DIN 47256 Patchcord tips FIPT-400-U12M = universal patchcord tip for 1.25 mm ferrules FIPT-400-U12MA = universal patchcord tip for 1.25 mm ferrules APC EA-EUI-89 = APC/FC narrow key EA-EUI-91 = APC/SC EA-EUI-95 = APC/E-2000FIPT-400-U16M = universal patchcord tip for 1.6 mm ferrules EA-EUI-98 = APC/LC FIPT-400-U20M2 = universal patchcord tip for 2.0 mm ferrules (D4, Lemo) FIPT-400-U25M = universal patchcord tip for 2.5 mm ferrules VFL and power meter ■ FIPT-400-U25MA = universal patchcord tip for 2.5 mm ferrules APC f 00 = Without VFL and power meter VFL = With VFL Multifiber tips g PM2X = With power meter; GeX detector FIPT-400-MTP2 = MTP/MPO UPC tip for bulkhead adapter VPM2X = With VFL and power meter; GeX detector FIPT-400-MTPA2 = MTP/MPO APC tip for bulkhead adapter FIPT-400-MTP-MTR = MTP/MPO multirow UPC tip for bulkhead adapter WiFi and Bluetooth FIPT-400-MTP-MTRA = MTP/MPO multirow APC tip for bulkhead adapter 00 = Without RF components RF = With RF capability (WiFi and Bluetooth) Tip kits FIPT-400-LC-K = LC tip kit including: Inspection scope model b = FIPT-400-LC: LC tip for bulkhead adapters, 00 = Without inspection scope FIPT-400-LC-APC: LC/APC tip for bulkhead adapter, FP410B = Digital video inspection probe FIPT-400-U12M: universal patchcord tip for 1.25 mm ferrules, Triple magnification FIPT-400-U12MA: universal patchcord tip for 1.25 mm ferrules APC FIPT-400-LC-K-APC = LC tip kit including: FIPT-400-LC-APC: LC/APC tip for bulkhead adapter, FP420B = Analysis digital video inspection probe Automated pass/fail analysis Triple magnification FIPT-400-U12MA: universal patchcord tip for 1.25 mm ferrules APC Autocentering FIPT-400-LC-K-UPC = LC tip kit including: FP430B = Automated analysis digital video inspection scope Automated focus FIPT-400-LC: LC tip for bulkhead adapters, FIPT-400-U12M: universal patchcord tip for 1.25 mm ferrules FIPT-400-MTP-MTR-K = MTP/MPO multirow APC and UPC tip for bulkhead adapter ^g Automated pass/fail analysis Triple magnification Autocentering Base tips APC = Includes FIPT-400-U25MA and FIPT-400-SC-APC FP435B = Wireless analysis digital video inspection scope c UPC = Includes FIPT-400-U25M and FIPT-400-FC-SC Automated focus Automated pass/fail analysis Triple magnification Autocentering Example: MAX-945-SM1-EI-EUI-89-VFL-RF-FP435B-UPC

- a. Connector adapters are the same on singlemode source ports, multimode source ports and power meter ports. Multimode connectors are always UPC.
- b. Includes ConnectorMax2 software
- c. RF option mandatory and included with this model
- d. This list represents a selection of fiber inspection tips that covers the most common connectors and applications but does not reflect all the tips available. EXFO offers a wide range of inspection tips, bulkhead adapters and kits to cover many more connector types and different applications. Please contact your local EXFO sales representative or visit www.EXFO.com/FIPtips for more information.
- e. Included when UPC base tips are selected.
- f. Included when APC base tips are selected
- g. Includes a bulkhead adapter for patch cord inspection.

EXFO headquarters T+1 418 683-0211 Toll-free +1 800 663-3936 (USA and Canada)

EXFO serves over 2000 customers in more than 100 countries. To find your local office contact details, please go to www.EXFO.com/contact.

For the most recent patent marking information, please visit www.EXFO.com/patent. EXFO is certified ISO 9001 and attests to the quality of these products. EXFO has made every effort to ensure that the information contained in this specification sheet is accurate. However, we accept no responsibility for any errors or omissions, and we reserve the right to modify design, characteristics and products at any time without obligation. Units of measurement in this document conform to SI standards and practices. In addition, all of EXFO's manufactured products are compliant with the European Union's WEEE directive. For more information, please visit www.EXFO.com/recycle. Contact EXFO for prices and availability or to obtain the phone number of your local EXFO distributor.

For the most recent version of this spec sheet, please go to www.EXFO.com/specs

In case of discrepancy, the web version takes precedence over any printed literature.

