LFD-300/TG-300

FiberFinder

NETWORK TESTING-OPTICAL



A triple test tool-live fiber identifier, live fiber detector, dark fiber identifier-for truly efficient fiber management

- Pinpoints a specific live fiber using EXFO's FiberFinder™ functionality
- Induces minimal loss: ≤ 1 dB
- Locates a particular dark fiber using tone recognition (270 Hz, 1 kHz, 2 kHz)
- Displays the power transmitted through the fiber



Pinpointing Live and Dark Fibers: Guesswork Ends Here

Performing network upgrade or optical testing requires a fiber to be disconnected. This is often easier said than done, since finding the right connection can be tricky, namely because of fiber mislabeling or poor record keeping. While the dark fiber can be identified using a tone generator (270 Hz, 1 kHz, 2 kHz), the live fiber identification technique often involves one technician pulling one end of the patchcord, with another technician trying to identify which patchcord is moving at the other end–a process that translates into long delays and can result in unnecessary service disruption.

Combined with the TG-300 Tone Generator, the innovative LFD-300 FiberFinder™ Live Fiber Indentifier* enables technicians to identify a specific live fiber without having to disconnect it and, above all, without having to guess.

This brings key benefits:

- No more network outages as a result of fiber detection/identification procedures
- The minimized need to access the network helps prevent errors

EXFO's LFD-300 FiberFinder: A Uniquely Designed Live Fiber Identifier

For all fiber types and all wavelengths, insertion loss is a function of the bending angle (see figure 1). Although the angles differ, the behavior remains the same.

The LFD-300 FiberFinder brings a unique approach: the power loss is monitored as the angle is changed. Therefore, the angle is automatically optimized for each fiber type and each singlemode wavelength. This results in clear-cut advantages:

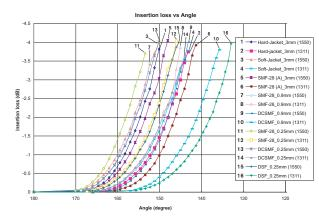


Figure 1: By monitoring the loss, the LFD-300 can stop bending the fiber when sufficient light is ejected and thus control the loss.

- Maximum loss of 1 dB guaranteed for any singlemode telecom fiber (most jacket types) and any wavelength
- No damage to the fiber: bending is always minimal, and the fiber is released when no power is detected
- Virtually 100 % reliability on traffic detection, direction identification and tone detection
- In-line, non-disruptive power measurements
- Safe to be used in long-haul applications and on high-payload fibers-contrary to traditional live fiber detectors
- Optimized for 900 μm, 1.6 mm and 3 mm jackets; no need to replace the headpiece

Ambient Light Offset

EXFO's LFD-300 performs an ambient light offset prior to fiber bending, which makes it less sensitive to ambient light. A push-down cap can also be placed on the head-end to block intense ambient light.

^{*} Technology and applications protected by PCT published patent appl. WO/2006/092051, PCT published patent appl. WO/2005/020478 and associated national entries in the USA and other countries.

Industry First: the FiberFinder Functionality




Figure 2: Pinpointing a specific live fiber can be puzzling without the right tool.

For detecting dark/live fibers or identifying a particular dark fiber using a pulse light (270 Hz, 1 kHz, 2 kHz), traditional LFD functionnalities do the trick. However, they cannot pinpoint a specific live fiber-especially with doubtful labeling and poor record-keeping-and help you ensure you disconnect the right one.

In addition, disconnecting the wrong fiber causes downtime, a costly consequence that can easily be avoided. For instance, at US\$10,000 per hour and per wavelength, downtime can cost up to US\$160,000 per hour for a 16-channel 10 Gbit/s WDM system.

Combined with the TG-300, a non-intrusive, non-disruptive clip-on signature generator that is based on FiberFinder technology, EXFO's LFD-300 addresses this need with guaranteed low loss. Installed at the transmitter site, the TG-300 adds a typical 0.25 dB signature to the live signal by applying a soft low-frequency modulation pressure to the fiber. This signature is then detected at the other end by the LFD-300, in mere seconds.

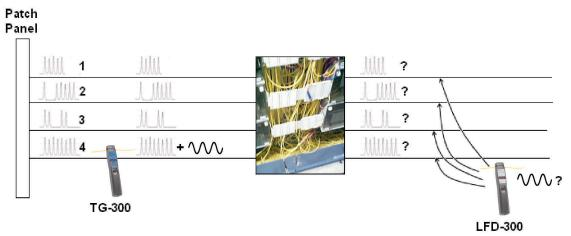


Figure 3: Impossible until now, locating a specific live fiber is now an easy task with the FiberFinder.



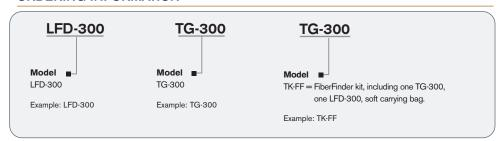
EXFO offers a flexible clip-on arm to enable single-person use of the LFD-300 and TG-300 combo.

Fiber type		3 mm, 1.6 mm, 90	3 mm, 1.6 mm, 900 μm ^b	
Insertion loss (dB) c	Maximum guarantee	ed 1		
	1550 nm	0.5		
	1310 nm	0.3		
Power range (dBm)		25 to −35	25 to -35	
Power measurement rep	peatability c (dB)	±1	±1	
Test time (s)		<20	<20	
		120		
		245 mm x 45 mm x 55 mm	(9 ⁵ / ₈ in x 1 ³ / ₄ in x 2 ¹ / ₄ in)	
GENERAL SPE	2		(9 % in x 1 % in x 2 1/4 in) (0.8 lb)	
GENERAL SPE Size (H x W x D)	es)	245 mm x 45 mm x 55 mm		
GENERAL SPE	CIFICATIONS			

Notes:

- a. All specifications are typical and valid from 18 °C to 28 °C and at 1550 nm unless otherwise specified.
- Typical fibers, clean and undamaged. Coating/jacket color and mechanical properties may alter the specifications. For G.652 fiber type. Specifications may vary with other fiber types.
- c. For specified fiber types, with power in fiber greater than -25 dBm.
- d. At temperatures below 15 °C, jacket hardening may prevent adequate bending.
 Hand-warming the fiber may be required to soften it.

ORDERING INFORMATION







EXFO Corporate Headquarters > 400 Godin Avenue, Quebec City (Quebec) G1M 2K2 CANADA | Tel.: 1 418 683-0211 | Fax: 1 418 683-2170 | info@EXFO.com

			Toll-fre	e: 1 800 663-3936 (USA and Canada) www.EXFO.com		
EXFO America	3701 Plano Parkway, Suite 160	Plano, TX 75075 USA	Tel.: 1 800 663-3936	Fax: 1 972 836-0164		
EXFO Europe	Omega Enterprise Park, Electron Way	Chandlers Ford, Hampshire S053 4SE ENGLAND	Tel.: +44 2380 246810	Fax: +44 2380 246801		
EXFO Asia	151 Chin Swee Road, #03-29 Manhattan House	SINGAPORE 169876	Tel.: +65 6333 8241	Fax: +65 6333 8242		
EXFO China	No. 88 Fuhua, First Road, Central Tower, Room 801	Shenzhen 518048, CHINA	Tel.: +86 (755) 8203 2300	Fax: +86 (755) 8203 2306		
	Futian District					
	Beijing New Century Hotel Office Tower, Room 1754-1755	Beijing 100044 P. R. CHINA	Tel.: +86 (10) 6849 2738	Fax: +86 (10) 6849 2662		
	No. 6 Southern Canital Gym Road					

EXFO is certified ISO 9001 and attests to the quality of these products. This device complies with Part 15 of the FCC Rules. Operation is subject to the following two conditions: (1) this device may not cause harmful interference, and (2) this device must accept any interference received, including interference that may cause undesired operation. EXFO has made every effort to ensure that the information contained in this specification sheet is accurate. All of EXFO's manufactured products are compliant with the European Union's WEEE directive. For more information, please visit www.EXFO.com/recycle. However, we accept no responsibility for any errors or omissions, and we reserve the right to modify design, characteristics and products at any time without obligation. Units of measurement in this document conform to SI standards and practices. Contact EXFO for prices and availability or to obtain the phone number of your local EXFO distributor.

For the most recent version of this spec sheet, please go to the EXFO website at http://www.EXFO.com/specs

In case of discrepancy, the Web version takes precedence over any printed literature.





